

Collaborative Collections

The Evolution of Collective Physical Resources Management and Ownership





Agenda



- The challenges
- The answer: Cooperation and collaboration
- How Alma can help
- How Network Zone can help further
- Fulfillment and patron experience



The Challenges

- Shelving space
- Budget constraints
- The "Long Tail": Hard-to-find materials, very useful to few patrons in each library



The Answer: Cooperation and Collaboration

SHELVING SPACE

= Shelves x Libraries



SPECIAL COLLECTIONS

Housed where most relevant



COLLECTIVE PURCHASING

Maximizing budget efficiency

LOW-USE RESOURCES

Held by single library, circulated on-demand





FEWER COPIES REQUIRED

Maximizing budget efficiency

HIGH-USE RESOURCES

Multiple copies in all/most libraries





How Alma Can Help

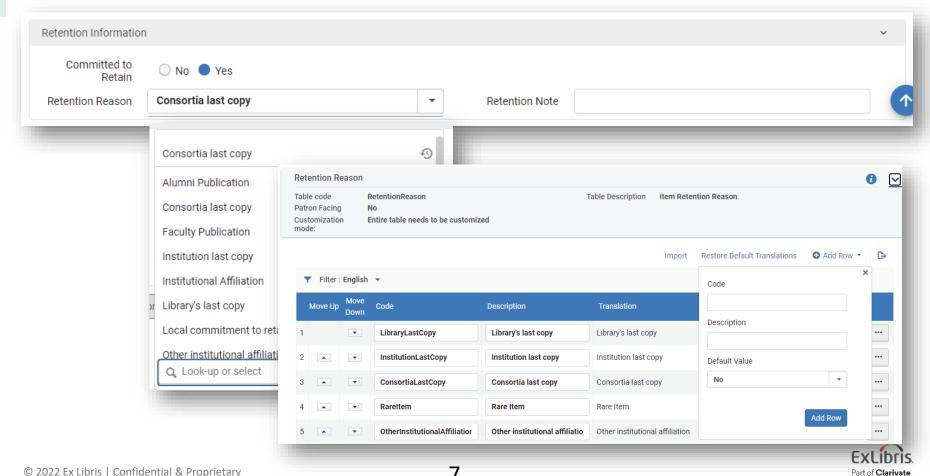




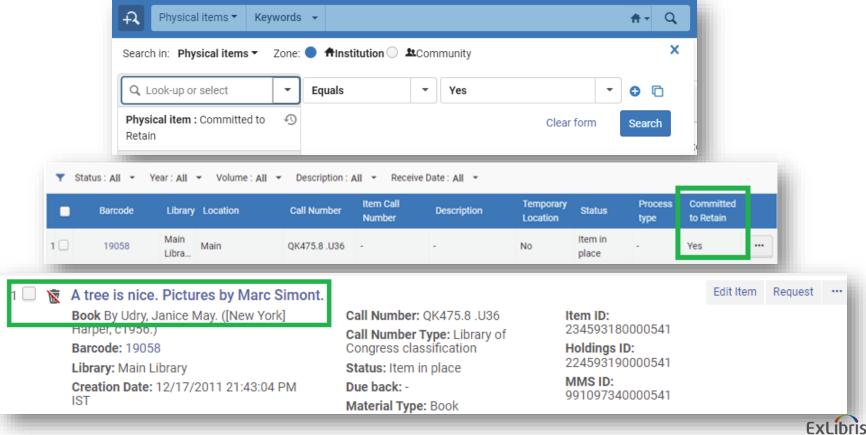
Item Retention – New for August

- Assuring physical items' retention by preventing deletion
- Managing physical items' retention reasons and notes
- Easy to manage using set management, bulk processes and imports
- Providing retention information through Analytics, APIs & publishing for efficient collaborative collection management

Set Item's Retention Information

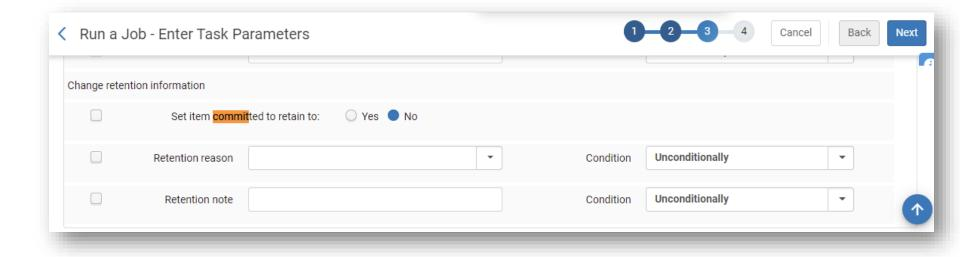


Easily Identify Retained Items



Part of Clarivate

Add Item Retention in Bulk





How a Network Zone Can Help



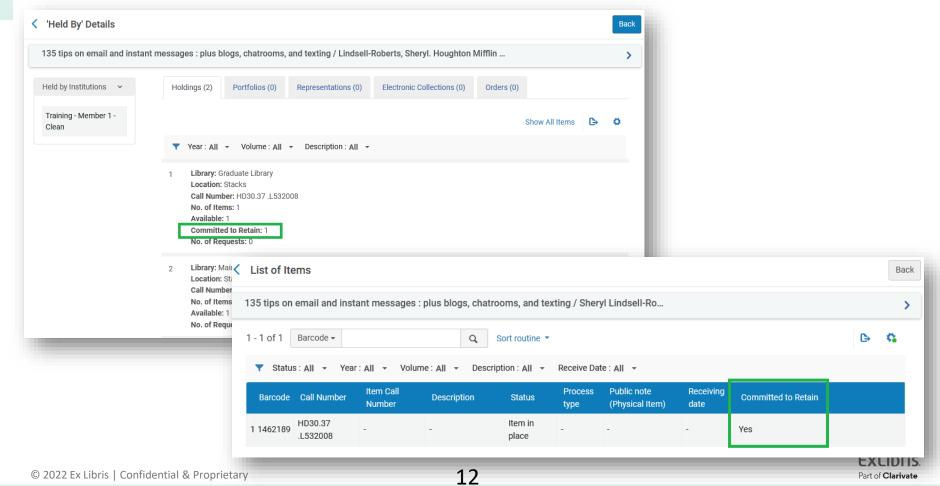


Item Retention

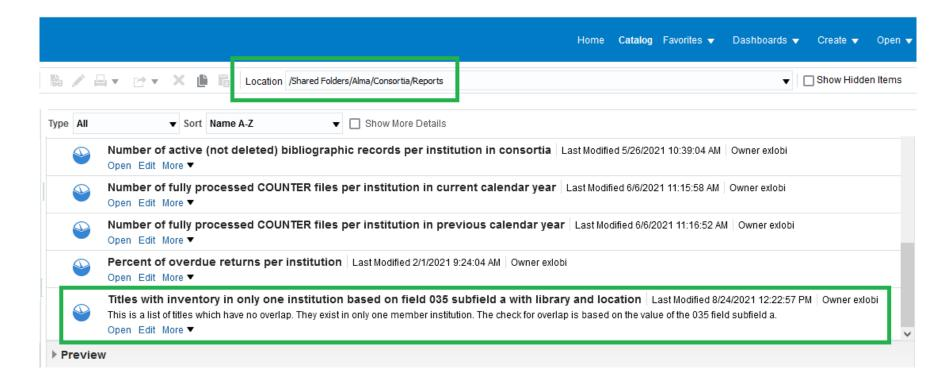
The Network Zone allows libraries to:

- View items' retention information across all members for NZ shared catalog records
- Manage shared collection and retention information using network Analytics, e.g.:
 - Identify titles held by single member, by metadata or network's Link ID, to add retention commitment
 - Identify titles held by multiple members, to assess collection redundancy
 - Check loans per institution, to evaluate holding's usage and efficiency

See Network Members' Retained Items



Identify Titles with a Single Holder in the Consortium





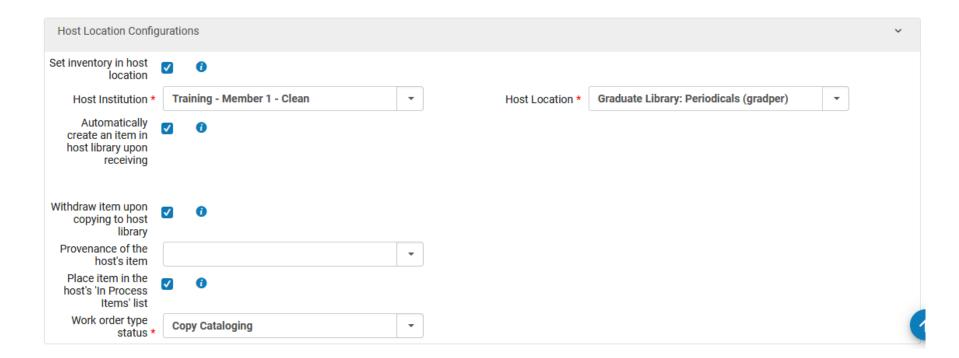
Joint Use and Storage

The shared catalog and Network Zone also lets libraries:

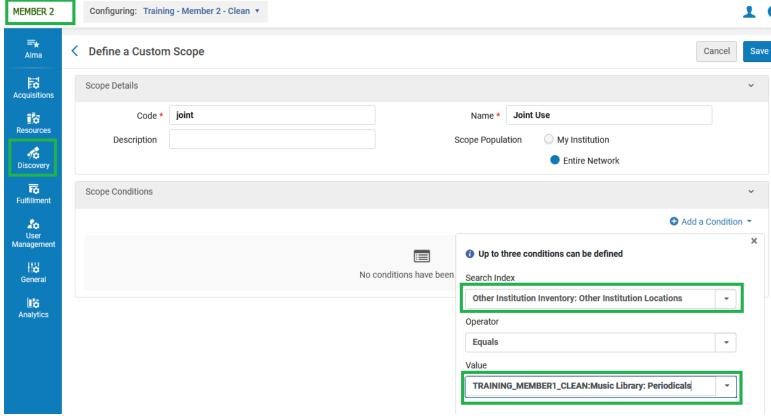
- Establish host locations: Purchasing in one institution while shelving at another
- Managing a shared / collective storage as a location in a single IZ
- Managing collective storage as a dedicated IZ



Automatically Generate Items When Purchasing for Another Institution in Your Network



Add Locations / Libraries / Institutions from Your Network to Discovery





What About Fulfillment and the Patron Experience?



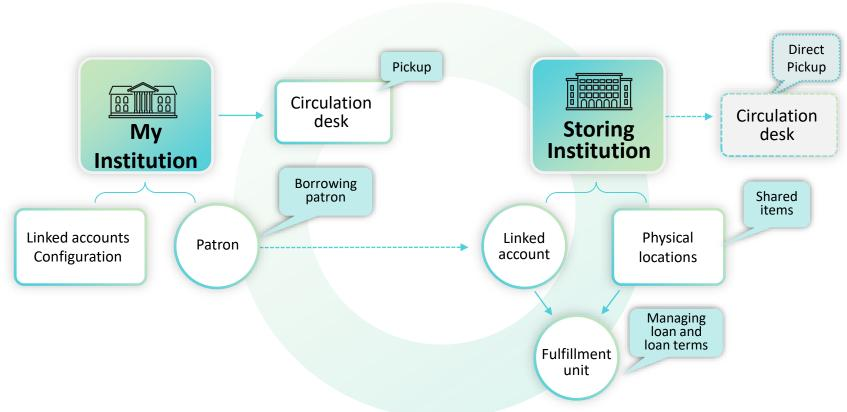


The Fulfillment Experience When Item is Shelved Elsewhere

Patron Experience	Classic	Fulfillment Network	Automated FN
Network Zone required	No	Yes	Yes
Loan owned & managed by	Patron's home library	ltem owner	ltem owner
Pickup	Patron's home library	Anywhere	Anywhere
Patron information	Patron's home library	Patron's home library, item owner and pickup library	Patron's home library, item owner and pickup library
Patron action	RS request (Automated ROTA locates item)	Direct requesting from item owner	RS request (Automated ROTA locates item)
Library workflows	RS request (supports multiple protocols)	Uses regular hold request workflows	Combines RS abilities with hold workflows



Storage at Another Institution using FN / AFN



Taking Collaboration to the Next Level: Rapido

- Pods: Building multiple collaboration networks and communities
- Next level patron experience
- Coming soon: Controlled Digital Lending

Want to know more?
"A peek into the future: Controlled Digital Lending in libraries" – tomorrow at 9AM

Or talk to Judith Fraenkel during / after IGeLU...

Collaborative Collection Analysis

 Two days ago, there was a Collaborative Collection Analysis workshop here in IGeLU, to assess the main challenges, use cases, focus areas etc. for analyzing these collections.

Want to know more?

"Engaging customers for Collection Analysis Initiative" – today at 4PM, Dora Stoutzker Concert Hall

Or talk to Itai Veltzman during / after IGeLU...

More Resources

- How to set up Joint Use purchasing in consortia
- Fulfillment Networks
- Automated Fulfillment Networks
- Alma Resource Sharing documentation
- Last Copy CloudApp



So, How do I use Alma to Strengthen Collaboration?

- Mark items I'm committed to retain, to avoid accidentally withdrawing them
- Communicate my commitments using publishing / APIs
- Manage my commitments and collaborative collections using Analytics
- Manage my network's commitments and collection using NZ & Analytics
- Establishing joint locations in my network
- Exposing the collaborative collection and joint locations in Primo VE

Where Next?

- Future plans for:
 - Retention at the holdings record level
 - Retention at the bibliographic record level

- Come to the roundtable tomorrow at 4PM!
 - A conversation about the future of libraries and shared collections
 - Rowe Beddoe Studio



Questions?







Thank you!

Lili.daie@clarivate.com



