



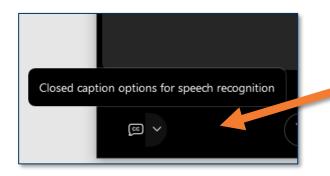
ERM-102 Order and Activate Collections

Kevin Lane-Cummings and Rachel Bellavia Customer Education Team Alma



A few points about WebEx





- Technical issues? Exit and rejoin the WebEx session
- Submit questions via WebEx
 Chat: Select All Panelists in the
 To: dropdown menu
- Turn captions on and off in the lower-left corner of the WebEx screen



Intended Audience for this Series

Everyone who manages (or will manage) eresources in Alma is welcome to join all sessions!

- Brand-new to Alma? Try these first:
 - Getting to Know Alma
 - Alma Essentials
- Experienced with e-resources in Alma? Join us for the advanced sessions.



Managing Electronic Resources Series

	ERM	Session	Date
- FÅ	101	Overview and Background	Sep 20
	102	Order and Activate Collections	Sep 27
	103	Order and Activate Portfolios	Oct 4
	201	Maintain E-Resources	Oct 11
	202	Troubleshoot Discovery	Oct 18
	203	Overlap Analysis	Oct 25
2217	301	Usage Statistics, COUNTER, and SUSHI Harvesting	Nov 1
ERM	302	Analytics of E-Resources	Nov 8
Exam	B-1	Contribute to the Community Zone	Nov 15
	B-2	Upload Electronic Holdings for E-Book Central	Nov 29





Background and General Workflow

- Order One-Time Collection from CZ
- Order Subscription Collection from CZ
- Activate Collection
- Activate with "My Electronic Resources by Provider"
- Further Resources



Why Order E-Resources in Alma?

- Track expenses, through ledgers and funds
- Combine with usage data to get cost/use in analytics
- Automate ordering with vendors (EDI, etc.)
- Speed up re-ordering, renewing, etc.



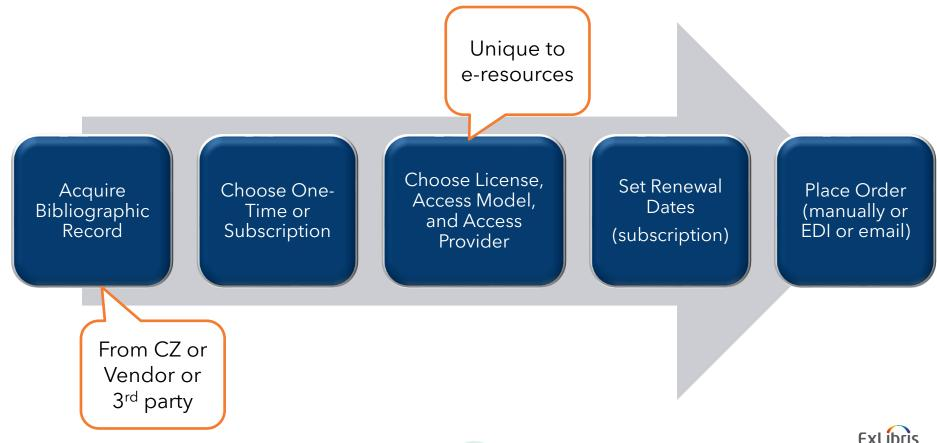
Why Activate E-Resources in Alma?

• Provide access to resources through your Discovery service.

(Well, I guess you could manually add URLs of e-resources on library web pages?)

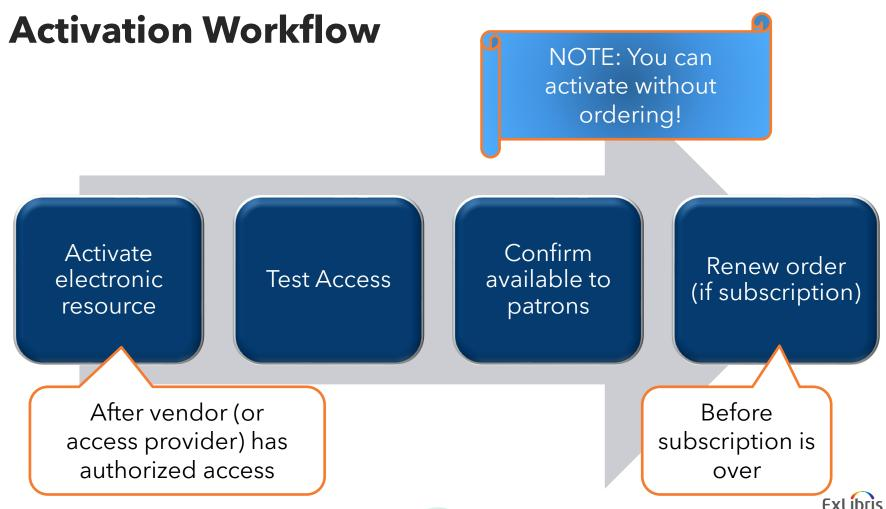


Order Workflow



© 2023 Ex Libris | Confidential & Proprietary

Part of Clarivate



Part of Clarivate



- Background and General Workflow
- Order One-Time Collection from CZ
- Order Subscription Collection from CZ
- Activate Collection
- Activate with "My Electronic Resources by Provider"
- Further Resources



Prerequisites

- Vendor and fund must already be set up
 - Different vendor for online-resource access ("access provider")? Also must be set up.

- License already be set up (optional)
 - If you track licenses in Alma
 - Can be added later







- Background and General Workflow
- Order One-Time Collection from CZ
- Order Subscription Collection from CZ
- Activate Collection
- Activate with "My Electronic Resources by Provider"
- Further Resources





- Background and General Workflow
- Order One-Time Collection from CZ
- Order Subscription Collection from CZ
- Activate Collection
- Activate with "My Electronic Resources by Provider"
- Further Resources





- Background and General Workflow
- Order One-Time Collection from CZ
- Order Subscription Collection from CZ
- Activate Collection
- Activate with "My Electronic Resources by Provider"
- Further Resources





- Background and General Workflow
- Order One-Time Collection from CZ
- Order Subscription Collection from CZ
- Activate Collection
- Activate with "My Electronic Resources by Provider"
- Further Resources



Documentation and Further Training

- Managing Electronic Resources
- Alma LibGuide
 - <u>Resources tab (see ERM section)</u>
 - Acquisitions tab
- <u>My Electronic Resources by Provider</u>
- <u>Activating Electronic Resources from the</u>
 <u>Community Zone</u>





Upcoming Workshops | Frequently Asked Questions | Contact Us



About Today's Session, and Register for Next Week

Ex Libris Knowledge Center > Alma > Training > Webinars > E-Resource Management



- Watch recording of this session (and the previous session)
- Download practice exercises
- Register for upcoming sessions (and see what content they will contain)



Exercises

• Order and activate an electronic collection from the CZ

Download exercise file for details.

Bring any questions and issues to our next session.







Next Week: Order and Activate Portfolios

- Order single, subscription portfolio
- Activate portfolio
- Create local collection
- Create local portfolio



Thank you!

Please fill out the survey that will appear when you close the WebEx meeting

