

Webinar Agenda

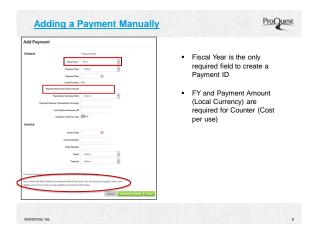



- Webinar Objectives
- Adding Costs Manually
- Cost Payment Menu Manager
- Batch Uploads/Cost Data Uploader
- Management Reports for Costs
- Support Center Documentation

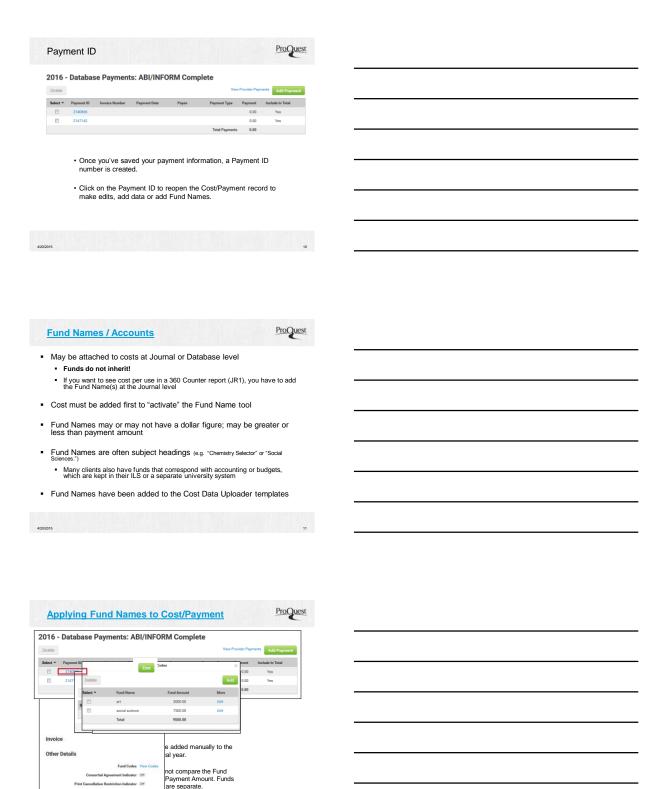
Webinar Objectives ProQuest	
 Deliver foundational concepts in smaller, more digestible "bites" 	
 Refresh/reinforce key points & functionality without getting too granular 	
 Provide ongoing education regarding recent upgrades and/or enhancements (as appropriate) 	
 Prompt libraries to take action or continue to implement 	
4202015 4	
Cost Payment Basics	
 Adding Costs to ERM let's you: Centralize e-resource fiscal information Use for Intota- Cost per Use (CPU) metric, Fund Accounts 	
 At-a-glance visibility to year-over-year costs in Navigation Panel of a resource 	
 Cost can be added at Collection, Provider, Database or Journal (Title) Level 	
 Add costs manually or use the Cost Data Uploader to upload costs in batches (usually at the journal/title level) 	
 Add past FY cost information (back to 2000) or add future costs through 2024 	
4200915 5	
ADDING COSTS MANUALLY	

ProQuest











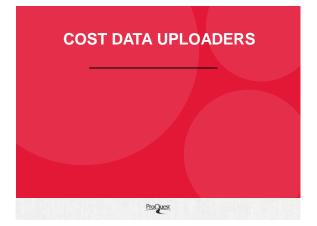




- Menus are kept and managed using a centralized tool, available from the Admin menu and under the Administrative menu on the home page as part of your Intota subscription
- Customize Menus using local terms a "controlled vocabulary" that match your library's needs & workflows
- · "Values-based decision" of your implementation team
- $\boldsymbol{\cdot}$ Consider the output (Management Report) when creating custom Menus

5

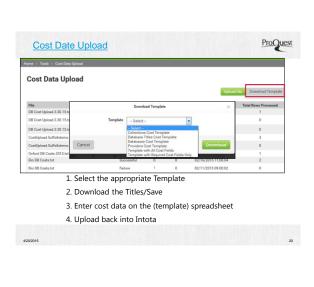
	5 Payment Menus allow you to customize the Cost/Payment tool with local terms specific to your workflow:
> Payment Menus	Payment Consortium Menu * (Consortium Name)
Payment Consortium Payment Payee	- Payment Payee Menu (e.g. Vendors) *
Payment Payer	Payment Payer Menu (Staff member) * Payment Type *
Payment Type Transaction Currency Code	Transaction Currency Code (Default in Library Settings - "Local Currency")
	*These 4 Menus are empty by default.

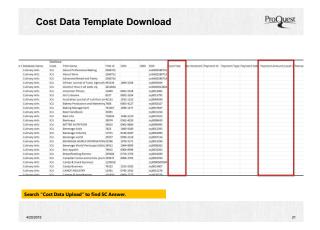


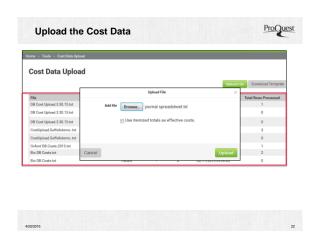


· Adding Costs via the Cost Data Uploader

Uploader is most useful if you have a lot of fiscal information at journal level







Cost Data Upload Template Explanations | Cost Data Upload Template | Cost Report - Details: Explanation of the Column Headers | Cost Data Upload Template | Cost Report - Details: Explanation of the Column Headers | Cost Data Upload | Cost D

Cost & Usage Data Upload Schedule



As of July 2014, ProQuest changed the timeframe for uploading usage, cost and fund account data to Intota/IA:

- Data from Intota is captured weekly, every Monday at 7:00p Eastern Time
- Data entered by clients before Monday, 7:00p EST will be available in Intota Assessment Reports by Friday at 6:00p Eastern Time



COST REPORTS

(MANAGEMENT REPORTS)



	escriptions Spreadsheet gement Report Glossary	Cost Action	Cost Report - Details	Cost Report - Gene
- ivialia	gerient Report Glossary	Database Package	Status	Resource Name
		Database Code	Collection/Name	Resource Type
port Descriptions		con	Collection Id Provider Name	Resource Identifier Provider
committee, it prised for	25, 2023 contains lists of each solumn (fals) that is in the nations	1644	Provider Name Provider Code	Provider Code
ets.	and the same of th	Secol Van	Darahasa Nama	Collection
SE AND THE MODERNIAN AND REAL PROPERTY.	oursetty available	200 T F M	Database Code	Collection Code
	***************************************	99673	TriaName	Database Package
Report Horse	Contests	- Board Collection Name	Triald	FiscalYear
Cortacts	List of all contacts and details	Johan Collection M	ISSN	Purport Id
Cost Action	Eagl information and general details to support action on	Provider	IDEN	Parmert Type
	neneuing or canceling a resource	Provider Code	550	Paymery Date
Cost Region - Details	Amport of all our fields associated with all resources at various leads, subclimited by froot peer, including information such as	Renewal Decision Date	FloosiYear	Payment Amount (Local Durseros)
	itemization, dates, names, funds, reference IDs, and so forth	Purchase Reneval Date	Use harrised Total	Transaction Currency Cod
Cost Report - General	if report of costs associated with all resources at various tents, substituted by final year.	Payer	PaymerriD	Payment Amount (Transaction Currency)
owner Action	Purchase dates: remenul dates and general details to support	Paren	Pament Time	Include in Total for Year
	ation on renewing a low-se	Paymentid	Payment Date	Inmined Total
Sizense Data - General	All felds in the General information portion of licenses	Payment Type	Payment Amount (Local	Use Remixed Total
Denis		Payment Date	Transaction Currence Code	
License Data Spisader	Ampert with all loanse fields. You can then modify current literates and addition footness and then send to back up so that:	Payment Amount Local Dunencyl	Payment Amount (Transaction Custency)	
	en en sekacit for pos	Francisco Currency Code	Include in Total for Year	
Laws Internation Report	A report containing all fields in the License Data - Deneral Details, report and the Userse Serms - Material Usage report.	Payment Amount (Transaction Surrency)	Invoice Date	
Game ferra-	Authorized uses terms and conditions for all itemses	notate in Total for Year	Invoice Number	
Authorised Users		hernized Total	Order Number	
George Farms - 3.5.	Intelligency four terms and conditions for all loanses	Use honized Cost	Payee	
Dome Terro - Washid Usage	Material usage terms and conditions for all learnes		Payer Reneval Date Advance Notice	
Notice and Comments	Report of all Notes and associated Comments		Reneval Decision Date Purchase Reneval Date	
Proy Configuration	Proy deals for receives to support troublehowing prory laster		Princhase Henev & Date Print Cancellation Restriction	
Resource Administrative	Summary view of all resource administrative information such as		Print Convellation Nate	
Information USEs course	LRLs usertames passwords and so forth		Termination Date	
			Termination Basson Note	



